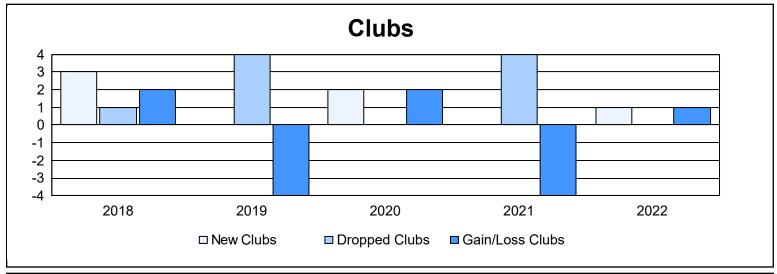
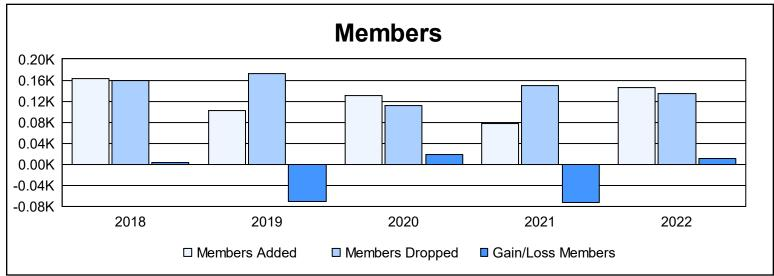
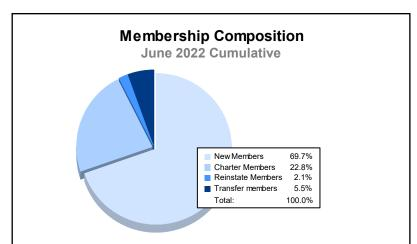
District 14 D

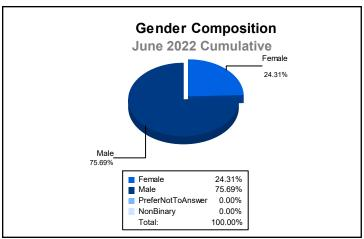
As of June 2022 Cumulative

Year	New Clubs	Dropped Clubs	Gain/ Loss Clubs	New Members	Charter Members	Reinstate Members	Transfer Members	Total Member Added	Total Members Dropped	Gain/ Loss Members
2017-2018	3	1	2	82	68	4	9	163	159	4
2018-2019	0	4	-4	80	11	4	7	102	173	-71
2019-2020	2	0	2	63	56	4	8	131	112	19
2020-2021	0	4	-4	64	6	1	6	77	150	-73
2021-2022	1	0	1	101	33	3	8	145	134	11
Average	1	2	-1	78	35	3	8	124	146	-22









MBR0065 Page 2 of 2 6/8/2023 7:56:58AM